# KCC group

Architectural Hardware 2022 / 2023

#### **KCC** GROUP

KCC are known for our extensive range of door hardware and ironmongery, including closing devices, cylinder locks, door furniture, locks, latches, panic exit devices and hinges.

Products to satisfy each unique requirement – be it aesthetic, usability, security, regulation or budgetary, with over 20,000 product lines stocked and ready for immediate delivery.

Within this lookbook you will see some variations of door levers, pull handles, locks, hinges and accessories but our full range of product datasheets, technical information and specifications can be found on our online library, **KCC Datastore**.



# **KCC** DATASTORE

Want instant access to thousands of technical specifications?

Registration is free! Get your unique Username & Password

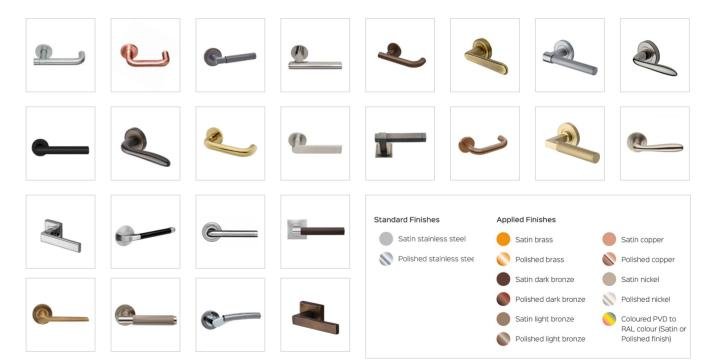
Over the past number of years we've collated and digitised the technical specifications of more than 4,000 products - empowering your team and ours with instant access to all the detail they require. A huge online library of datasheets, specifications, certifications, warranties, and more. All the detail you need at your fingertips, all available for immediate access, in our datastore and technical product library.

Registration is free and will give you a unique username & password. Visit **thekccgroup.com/kcc-datastore** to register.





# A wide range of brands and finishes to choose from











Product Ref KF-8106B/1 Dual Texture



Find technical information for all of these products & more on KCC Datastore



Product Ref

KF-8106B/2 Dual Texture







GROUP

Product Ref KF-8101A/1 Round Bar



Find technical information for all of these products & more on KCC Datastore



Product Ref

KF-8101A/2 Round Bar







Product Ref KF-8102B/1 Mitred



Find technical information for all of these products & more on KCC Datastore



Product Ref

KF-8102B/2 Mitred





**KCC** GROUP Product Ref

KF-8110/1 Tear Drop



Find technical information for all of these products & more on KCC Datastore



Product Ref

KF-8110/2 Tear Drop

KCC group







Find technical information for all of these products & more on KCC Datastore



Product Ref

KF-8110/2 Tear Drop





Lever Handles

Product Ref KF-8119/1 Arc Oval



Find technical information for all of these products & more on KCC Datastore



Product Ref

KF-8111/1 Wedge







Product Ref KF-8108/1 Flat Section



Find technical information for all of these products & more on KCC Datastore



Product Ref

KF-8108/2 Flat Section







Product Ref KF-8107/1 Square



Lever Handles

Find technical information for all of these products & more on KCC Datastore

Product Ref KF-8114/1 Curved



KCC group

Lever Handles

Product Ref KF-8116/1 Coupe









Lever Handles

Product Ref KF-8120/1112 Bespoke Straight Flat Curl



Find technical information for all of these products & more on KCC Datastore

KF-8121/1214 Straight L Sprung







Product Ref

KF-8122/1112 Straight Knurled Unsprung



Lever Handles

Find technical information for all of these products & more on KCC Datastore

Product Ref

KF-BAU1928 Delta Lever





**KCC** GROUP

Lever Handles

Product Ref KF-BAU2910 Trident Low Profile



Find technical information for all of these products & more on KCC Datastore

Product Ref

KF-BAU1928 Delta Lever





Product Ref

KF-BUR30 Westminster Lever





Find technical information for all of these products & more on KCC Datastore



Product Ref

KF-CEN1924 Century Lever





KCC GROUP Product Ref

KF-COL1762 Columbus Lever



Find technical information for all of these products & more on KCC Datastore

#### KF-DEC5430 Art Deco Square Section Lever







Product Ref

KF-EPL28 Rhodes Mitred Straight Lever



Find technical information for all of these products & more on KCC Datastore

Product Ref

KF-EPL31 Tasmania Straight Lever





Lever Handles



Product Ref

KF-EPL86 Tower Straight Lever



Find technical information for all of these products & more on KCC Datastore

Product Ref

KF-EPL96LD Kent Lever







Product Ref

KF-ER24 Corfu Lever



Find technical information for all of these products & more on KCC Datastore

Product Ref

KF-ER30 Corsica Lever





Lever Handles



Product Ref

KF-ER32 Babylon Lever



Find technical information for all of these products & more on KCC Datastore

Product Ref

KF-ER34 Rio Lever





**KCC** GROUP Product Ref

KF-ER35 Lignano Lever



Find technical information for all of these products & more on KCC Datastore

Product Ref

KF-7746G03/7839B Diamond Mesh Lever





Product Ref

KF-EUL050 Varese Knurled Lever





Find technical information for all of these products & more on KCC Datastore

Product Ref

KF-RS2260 Signac Lever





Product Ref

KF-SC5352 Trino Lever



Find technical information for all of these products & more on KCC Datastore



Product Ref

KF-V2100 Alicia Design Lever





Lever Handles



KF-V3090 Harmony Return to Door Lever



Find technical information for all of these products & more on KCC Datastore

KF-V3490 Centaur Lever Handle





**KCC** GROUP

Lever Handle

Product Ref

KF-VPYD3535 Pyramid Lever



Find technical information for all of these products & more on KCC Datastore

# Levers on plate



**KCC** GROUP

Lever Handles

Product Ref

KF-BAU7300 Bauhaus Lever Handle on Plate



Find technical information for all of these products & more on KCC Datastore



KF-BOS1000 Boston Lever Handle on Plate

0

0



Product Ref

KF-BUI500 Traditional Lever on Lock Plate



KCC

GROUP

Find technical information for all of these products & more on KCC Datastore

Product Ref

KF-LUN5300 Luna Lever on Lock Plate



Lever Handles



Product Ref

KF-32404 Aluminium Sprung Contract Lever



O

0

Find technical information for all of these products & more on KCC Datastore

Product Ref

#### KF-CH30027 Chameleon Pro Adaptable Narrow Style Lever



Product Ref





KCC group 0

0



KCC GROUP Find technical information for all of these products & more on KCC Datastore

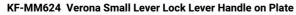


Product Ref

#### KF-FLOCAMA Amalfi Sprung Lever Handle on Lock Plate



Product Ref





0

0

0

KCC group Find technical information for all of these products & more on KCC Datastore

Product Ref

KF-PR548 Milton Door Handle on Plate



Product Ref

KF-SC7350 Aurora Lever Handle on Plate



KCC

GROUP

Find technical information for all of these products & more on KCC Datastore

Product Ref

KF-TIF5248 Tiffany Lever Handle on Plate

# **Pull Handles**

A wide range of co-ordinated pull handles are available to compliment with our lever handles and accessories, ideal for large or heavy-duty doors. **KCC** GROUP



Product Ref

KF-8301A SS Round Bar Pull Handle Solid 16mm

Find technical information for all of these products & more on KCC Datastore

Product Ref

#### KF-8301BA SS Round Bar Pull Handle Solid 19mm
















**Pull Handles** 













Find technical information for all of these products & more on KCC Datastore



Product Ref

KF-V2057 Classic Door Pull Handle

Pull Handles


## 18.5 **Closing Devices**

KCC's extensive range of door closing devices cover all possible applications and meet the relevant standards including fire performance, accessibility and durability whilst maintaining a clear design aesthetic. The range includes overhead door closers, concealed overhead door closers, floor springs, transom closers and jamb mounted door closers. All are available in a wide range of metal and coloured finishes and have optional features such as hold open, electro mechanical hold open and back check.

KCC GROUP


The second





KD-6800 Overhead Door Closer







**KD-9150** Overhead Door Closer c/w Backcheck & Delayed Action









### Accessories

0

- 16

A wide range of co-ordinated accessories are available to complement our range of handles and fittings.

ら



0

6

8

#### **Escutcheons**

We offer a wide range of architectural hardware accessories including escutcheons, thumb turns, bathroom sets, hinges, door stops, knockers, restrictors, bells and more from leading brands and manufacturers.


Here you will see just a selection of some popular choices of most commonly specified accessories. The majority of our accessories are available in multiple styles and finishes and the full range can be viewed on KCC Datastore.

#### KCC group

#### **Escutcheons**







### **Bathroom Turn / Release**



### **Bathroom Turn / Release**





KF-8205C Accessible Peanut Thumbturn & Indicator



KF-8205D Accessible Bar Thumbturn & Indicator



KF-8210A Stub Thumbturn & Release



KF-BT15 Turn & Release



KF-8207E T Bar Thumbturn & Indicator







KF-DEC7030 Turn & Emergency Release



KF-8206A/1 Stub Thumbturn & Release







KF-SQ4043 Square Turn & Release

### Hinges

Our Hinge solutions are engineered to provide the foundation for door performance and can be matched to the weight, use level and aesthetic of any door in any material.

The range includes ball bearing hinges. maintenance free hinges, pivot hinges, antiligature hinges and continuous hinges, as well as fully concealed hinges in a variety of colours and finishes.

We can hinge doors up to 500kg in weight and will always have a solution to match the function of the door.

View the full range along with certification / test evidence & product datasheets on KCC Datastore.



KH-1001R Radius Corner Grade 13 Ball Bearing Hinge

Spring Hinge

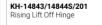





KH-0603/100R/304

Grade 13 Project Hinge for

Steel Frames & Flush Doors







KCC

Ο

GROUP

### Locks & Latches

KCC's range of locks and latches are designed to deliver a long life and high performance and are engineered to work with both sprung and unsprung handle sets.

The range encompasses everything from commercial quality heavy duty locks through to residential latches and locks. Functions include sash locks, night latches, escape locks, bathroom locks and dead locks as well as special purpose locks such as anti-ligature locksets.

All locks are performance tested to hEN12209, CE marked, most are Certifire approved.



KL-1901RAR Heavy Duty Modular Mortice Sashlock



KL-71092S Euro Profile Sashlock



KL-AS1094



KI -1905SAR Heavy Duty Modular Mortice Anti-Friction Latch



KL-1903S Small Case Mortice Deadlock



KL-1965T/S 'Flip Up Lever to Lock' Accessible WC Lock & Lever Indicator Set



KL-1908RAR Heavy Duty Modular Mortice Anti-Panic Sashlock

Oval / Euro Nightlatch Lockcase



KL-DLE0055EP/R Eurospec Modular Mortice Deadlock



KL-G7006S/57 Euro Profile Cylinder Mortice Sliding Door Claw Lock

# **KCC** DATASTORE

## Visit **KCC Datastore** for full technical information pertaining to our products.

Registration is free and will give you a unique username & password. Visit **thekccgroup.com/kcc-datastore** to register. Dublin | Cork | Belfast | Dubai

E. solutions@thekccgroup.com W. thekccgroup.com

